

OVERVIEW: PRECISION SMA GAGE KIT FOR THE DIMENSIONAL GAGING OF MALE AND FEMALE MICROWAVE CONNECTORS. THE KIT EMPLOYS A SINGLE SPINDLE AND DISPLAY WITH AN ERGONOMICALLY ADVANTAGED FASCIA TO SIMPLIFY GAGING. RELEVANT STANDARDS AND STANDARDS BOUNDARIES ARE CLEARLY DELINEATED. THE INSTRUMENT'S DESIGN ELIMINATES THE REQUIREMENT FOR A SECOND GAGE AND/OR BUSHING IN ORDER TO GAGE THE OPPOSITE GENDER, THEREBY REDUCING ACQUISITION AND MAINTENANCE COST WITH NO LOSS IN PRECISION AND ACCURACY. A FLAT SURFACE MASTER GAGE WITHOUT PROUD FEATURES IS EMPLOYED TO SIMPLIFY INSTRUMENT ZEROING. A THREADED GUIDE IS PROVIDED AS AN OPTIONAL FEATURE FOR THE GAGING OF MALE CONNECTORS TO ENHANCE MEASUREMENT STABILITY WITHOUT THE PENALTY OF A TORQUE REQUIREMENT OR TORQUE UNCERTAINTY.

BENEFITS:

- ~ SINGLE GAGE FOR MALE AND FEMALE GENDERS WITH ENHANCED HUMAN INTERACE;
- $\verb|--THREADED| GUIDE| FOR ENHANCED| STABILITY| IN MALE GAGING| WITH NO TORQUE| ACCURACY| PENALTY;$
- ~ HIGH PERFORMANCE STARRETT INDICTOR WITH 0.00025 INCH RESOLUTION;
- ~ TRACEABLE ISO-17025 STARRETT CERT WITH SPECIFIED ACCURACY OF +/- 0.0005;
- ~ PRECISION GROUND FLAT SURFACE MASTER FOR BOTH MALE AND FEMALE ZEROING:
- ~ ISO-17025 TRACEABLE STARRETT CALIBRATION AND CERTIFICATION;
- ~ CRM72 TOOL STEEL HEX DRIVER WITH ROCKWELL 50-61 HARDNESS & CORROSION FREE FINISH.
- ~ ONE MID WARRANTY TRACEABLE CALIBRATION AND CERTIFICATION;
- ~ INSTRUMENT FASCIA WITH TOLERANCE ZONES AND INTERFACE SPECIFICATIONS CLEARLY DEFINED.

GENERAL SPECIFICATION

- ~SURFACE FINISH OF RAS ON WORKING SLIDABLE SURFACE; Ra 16 IN REGIONS OF NON-CONTACT.
- ~PRECISION SWISS TURNED AND MILLED STAINLESS STEEL.
- ~CRITICAL TOLERANCES OF O.OOO5.
- ~CERTIFIED DIAL ACCURACY OF +/- 0.00012 TO 0.0005 DEPENDING ON PERFORMANCE GRADE.
- ~ALL STAINLESS COMPONENTS PASSIVATED PER ASTM-A967.
- ~STAINLESS 6-32 SET SCREWS [X3] WITH ASME B18.3 ROCKWELL C28 HARDNESS.
- ~DIAL FASCIA AND DIAL BACKS WITH STANDARDS DELINATION.

WARRRANTY

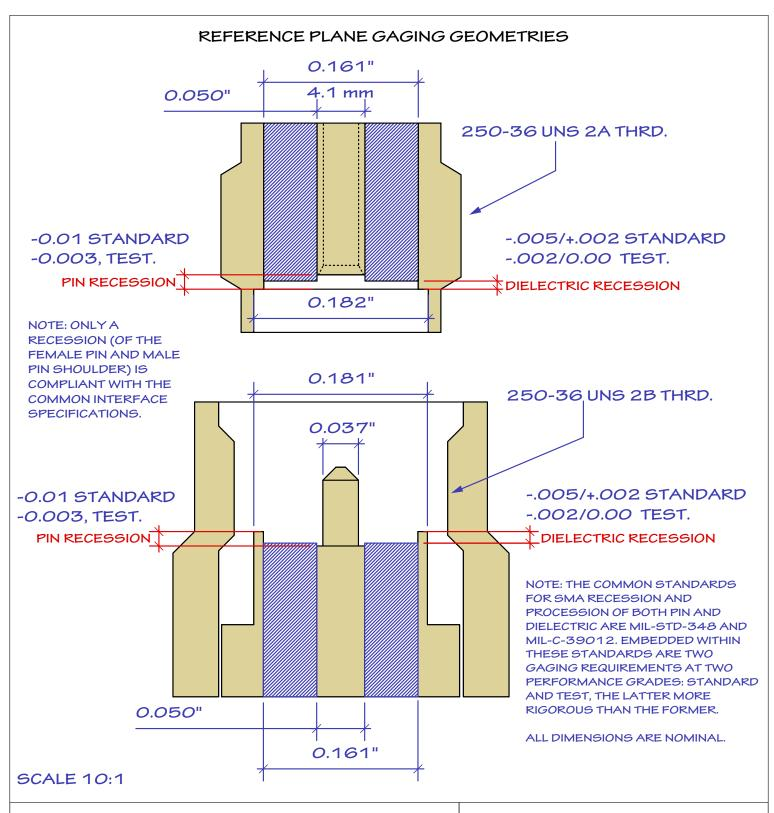
ALL VM MICROWAVE GAGES COME WITH A ONE YEAR WARRANTY AND WITH A TEN YEAR WARRANTY ON STAINLESS COMPONENTS.

PRECISION GAGE KITS

SMA LEGACY SERIES

MALE & FEMALE DIELECTRIC

Mfg: Velocity Microwave \sim div. ATX Labs www.velocitymicrowave.com



GENERAL SPECIFICATION

- ~SURFACE FINISH OF RAS ON WORKING SLIDABLE SURFACE; Ra 16 IN REGIONS OF NON-CONTACT.
- ~PRECISION SWISS TURNED AND MILLED STAINLESS STEEL.
- ~CRITICAL TOLERANCES OF 0.0005.
- ~CERTIFIED DIAL ACCURACY OF +/- 0.0001 2 TO 0.0005 DEPENDING ON PERFORMANCE GRADE.
- ~ALL STAINLESS COMPONENTS PASSIVATED PER ASTM-A967.
- ~STAINLESS 6-32 SET SCREWS [X3] WITH ASME B18.3 ROCKWELL C28 HARDNESS.
- ~DIAL FASCIA AND DIAL BACKS WITH STANDARDS DELINATION.

WARRRANTY

ALL VM MICROWAVE GAGES COME WITH A ONE YEAR WARRANTY AND WITH A TEN YEAR WARRANTY ON STAINLESS COMPONENTS.

PRECISION GAGE KITS

SMA LEGACY SERIES

MALE & FEMALE DIELECTRIC

Mfg: Velocity Microwave ~ div. ATX Labs www.velocitymicrowave.com

THE ACT OF "GAGING" A MICROWAVE CONNECTOR IS SIMPLY THE ACT OF DETERMINING THE DIFFERENCE IN GRADE BETWEEN TWO POINTS INSIDE THE CONNECTOR: TYPICALLY THE OUTER COAXIAL BODY'S FRONT (MATING) PLANE AND A GEOMETRIC FEATURE ON THE MALE PIN (TYPICALLY THE SHOULDER) OR ON THE FEMALE PIN (TYPICALLY THE FRONT PLANE). GAGING IS SIMPLE IN BOTH CONCEPT AND EXECUTION.

THE CONVENTIONAL METHOD FOR DETERMINING A GRADE DIFFERENCE IS TO USE A DIAL INDICATOR WITH A FIXED STEM AND A MOVABLE RACK OR SPINDLE. THE SPINDLE COMMUNICATES ITS MOTION AND POSITION RELATIVE TO A PRESET ZERO CONDITION TO THE HAND ON THE INDICATOR'S DIAL FACE . THE TRADITIONAL APPROACH IN MICROWAVE GAGING IS TO ATTACH A FIXED BUSHING TO A CONVENTIONAL DIAL INDICATOR'S STEM AND A CONTACT POINT TO THE DIAL INDICATOR'S MOVABLE SPINDLE. WHEN THE BUSHING IS MADE TO REST ON THE OUTER BODY'S MATING PLANE AND THE CONTACT POINT IS MADE TO REST ON THE FEATURE OF INTEREST, LIKE A PIN'S SHOULDER, THE HAND OF THE DIAL SHOWS THE GRADE DIFFERENCE. WHILE THIS TRADITIONAL APPROACH ADDS A BUSHING AND CONTACT POINT, NO CHANGE IS MADE TO THE DIAL INDICATOR'S INDICIA OR FASCIA. AND TYPICALLY THIS LEGACY APPROACH REQUIRES TWO GAGES FOR THE MALE AND FEMALE. IN THIS MANNER, THE "RECESSION" (OR "PROCESSION" IN THE CASE OF NON-COMPLIANCE) OF THE MALE PIN'S SHOULDER OR THE FEMALE PIN'S FRONT PLANE RELATIVE TO THE OUTER COAXIAL BODY'S MATING PLANE IS DETERMINED.

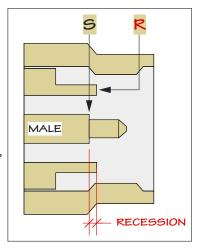
VM'S PATENTED APPROACH

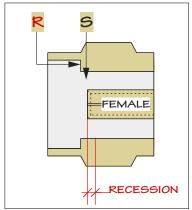
GAGING THEN, IN THE SIMPLIFIED SECTIONAL IMAGES OF SUBMINIATURE CONNECTORS SHOWN TO THE RIGHT, THE DIFFERENCE R-S WOULD BE COMPARED TO A STANDARD LIKE MIL-STD-348, THAT REPRESENTS THE INTERFACE SPECIFICATION WITH WHICH THE CONNECTOR IS REQUIRED TO COMPLY.

TO THIS END THE MICROWAVE GAGING OF SUBMINIATURE CONNECTORS HAS BY TRADITION EMPLOYED A SEPARATE GAGE FOR EACH CONNECTOR GENDER. WITHIN THIS APPROACH A DISTINCTION WAS MADE BETWEEN FREE HAND GAGING, IN WHICH THE USER PLACES THE WORKING END OF THE GAGE ON THE CONNECTOR'S INTERFACE MANUALLY, AND THREADED ENGAGEMENT, WHEREIN THE USER THREADS THE GAGE ON TO THE CONNECTOR IN THE SAME MANNER AS AN ACTUAL MALE/FEMALE CONNECTOR ENGAGEMENT.

VM'S PATENT PENDING APPROACH TO SUBMINIATURE GAGING IS BASED ON SEVERAL DIFFERENT PRINCIPLES.

- [1] A SINGLE GAGE/INDICATOR (AS OPPOSED TO THE CUSTOMARY TWO) IS USED FOR BOTH MALE AND FEMALE GENDERS THEREBY SIMPLIFYING GAGING AND REDUCING COST- BUT WITH NO LOSS IN ACCURACY OR PRECISION;
- [2] ONLY ONE MASTER GAGE IS USED (AS OPPOSED TO CONVENTIONAL DUAL MASTERS) THAT CONTAINS A PRECISION GROUND, CLOSELY TOLERANCED, FLAT STAINLESS STEEL SURFACE THEREBY VIRTUALLY ELIMINATING MASTER GAGE ERROR WITH REGARD TO SURFACE ACCURACY;
- [3] FOR MALE GAGING A SEPARATE THREADED GUIDE IS PROVIDED THAT REQUIRES NO SPECIFIC TORQUE, IS EASIER TO MATE THAN TORQUE SPECIFIC THREADED ENGAGEMENT, AND INTRODUCES NO MEASUREMENT UNCERTAINTY AS A FUNCTION OF UNCERTAIN TORQUE CALIBRATION OR SETTING.





[4] THE HUMAN INTERFACE IS ENHANCED WITH ADVANCED ERGONOMICS TO PROVIDE INSTANT FEEDBACK RELATIVE TO ALL STANDARDS, AND REAL VALUE INDICIA ARE USED TO SPECIFY TRUE RECESSION AND TRUE PROCESSION - THEREBY SPEEDING GAGING AND ELIMINATING POTENTIAL CONFUSION. THE VM GAGE BACK IS ALSO ENHANCED.

GENERAL SPECIFICATION

- ~SURFACE FINISH OF Ra8 ON WORKING SLIDABLE SURFACE; Ra16 IN REGIONS OF NON-CONTACT.
- ~PRECISION SWISS TURNED AND MILLED STAINLESS STEEL.
- ~CRITICAL TOLERANCES OF O.OOO5.
- ~CERTIFIED DIAL ACCURACY OF +/- 0.00012 TO 0.0005 DEPENDING ON PERFORMANCE GRADE.
- ~ALL STAINLESS COMPONENTS PASSIVATED PER ASTM-A967.
- ~STAINLESS 6-32 SET SCREWS [X3] WITH ASME B18.3 ROCKWELL C28 HARDNESS.
- ~DIAL FASCIA AND DIAL BACKS WITH STANDARDS DELINATION.

WARRRANTY

ALL VM MICROWAVE GAGES COME WITH A ONE YEAR WARRANTY AND WITH A TEN YEAR WARRANTY ON STAINLESS COMPONENTS.

PRECISION GAGE KITS

SMA LEGACY SERIES

MALE & FEMALE DIELECTRIC

Mfg: Velocity Microwave ~ div. ATX Labs www.velocitymicrowave.com

GAGE CALIBRATION AND ACCURACY

ALL VM GAGES ARE PROVIDED WITH AN ACCREDITED NIST TRACEABLE ISO17025 CALIBRATION PERFORMED BY L. C. STARRETT COMPANY.

1. <u>ACCURACY</u>: THE TRACEABLE ASSURANCE STANDARDS EMPLOYED IN CALIBRATION ARE PROGRESSIVELY MORE ACCURATE ON THE ORDER OF 4:1. FOR ANALOG CALIBRATIONS WITH INSTRUMENT GRADUATIONS OF 0.0001 THE CALIBRATION AND MEASUREMENT CAPABILITY (+/- CMC) IS $26~\mu in$, AND FOR ANALOG GRADUATIONS WITH INSTRUMENT RESOLUTION OF 0.0005 INCHES THE CMC IS $42~\mu in$. FOR DIGITAL CALIBRATIONS WITH INSTRUMENT RESOLUTION OF 0.00005 INCHES THE CMC IS $35~\mu in$, AND FOR CALIBRATION OF DIGITAL INSTRUMENTS WITH 0.0001 RESOLUTION THE CMC IS $65~\mu in$.

SEE TABLE BELOW FOR FULL THE CMC CAPABILITY FOR DIAL AND DIGITAL INDICATORS CALIBRATED PER ISO 17025 AND ANSI B89.1.10M, AND SEE

http://www.starrett.com/docs/other-downloadable-resources/a2la-starrett-athol.pdf?sfvrs n=4 FOR SCOPE OF CURRENT ACCREDITATION.

SCOPE OF ACCREDITATION TO ISO/IEC 17025:2005 & ANSI/NCSL Z540-1-1994			
Indicators –			ANSI B89.1.10M, manufacturer's
Mechanical	0.00005 in 0.0001 in 0.0005 in 0.001 in 0.005 in 0.010 in	20 μin 26 μin 42 μin 56 μin 150 μin 250 μin	specifications. Final CMC's a function of calibration device error, calibration device uncertainty, repeatability,
Digital NOTE: CERTIFIED ACCUI	0.00005 in 0.0001 in 0.00025 in 0.0005 in 0.001 in RACY IS WITH REFERENCE T	35 μin 65 μin 150 μin 300 μin 600 μin TO 20 DEGREES C (68F)	resolution and thermal effects per ANSI B89.1.10M. L.C.Starrett Co. Certification number: 760.01

2. <u>CONFIDENCE</u>: THE ESTIMATED UNCERTAINTY REPORTED ON THE LETTER OF CERTIFICATION SHALL SPECIFY THE N.I.S.T. TEST NUMBER, THE RELEVANT SPECIFICATION, THE SERIAL NUMBER OR NUMBERS OF THE INSTRUMENTS, AND THE WARRANTED ACCURACY FOR THE FIRST 2.5 REVOLUTIONS AND FOR THE BALANCE OF THE RANGE OF THE DIAL OR DIGITAL INDICATOR. THE CERTIFIED UNCERTAINTY SHALL BE STATED WITH A CONFIDENCE LEVEL OF 95% AND MAY BE UNDERSTOOD AS THE BOUNDING CONFIDENCE FOR THE END USER'S MEASUREMENTS AT ORDINARY LEVELS OF ART AND SKILL PROVIDED CONDITIONS UNIQUE TO THE USER ARE CONSIDERED.

GENERAL SPECIFICATION

- ~SURFACE FINISH OF RAS ON WORKING SLIDABLE SURFACE; Ra 16 IN REGIONS OF NON-CONTACT.
- ~PRECISION SWISS TURNED AND MILLED STAINLESS STEEL.
- ~CRITICAL TOLERANCES OF O.OOO5.
- ~CERTIFIED DIAL ACCURACY OF +/- 0.00012 TO 0.0005 DEPENDING ON PERFORMANCE GRADE.
- ~ALL STAINLESS COMPONENTS PASSIVATED PER ASTM-A967.
- ~STAINLESS 6-32 SET SCREWS [X3] WITH ASME B18.3 ROCKWELL C28 HARDNESS.
- ~DIAL FASCIA AND DIAL BACKS WITH STANDARDS DELINATION.

WARRRANTY

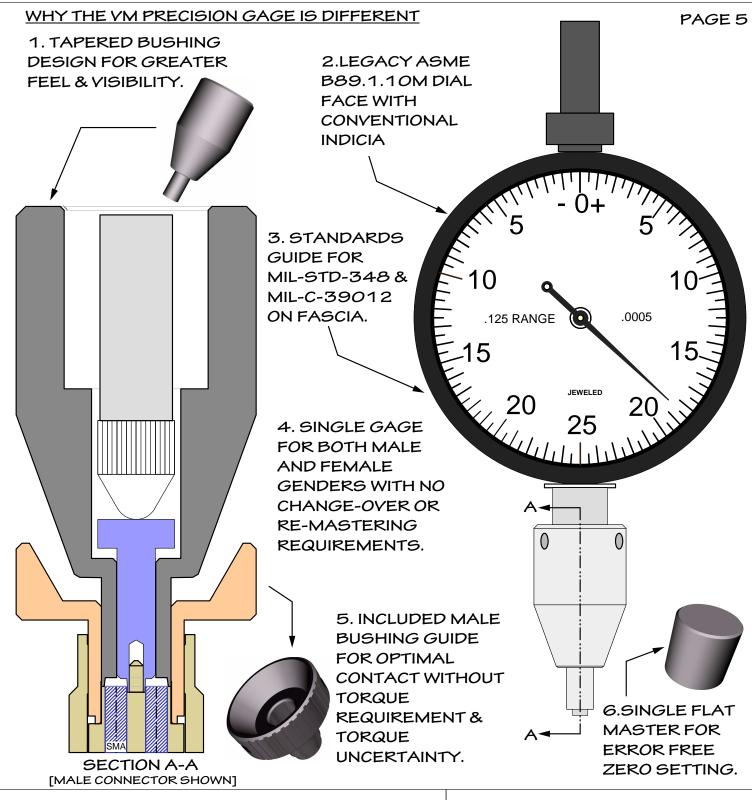
ALL VM MICROWAVE GAGES COME WITH A ONE YEAR WARRANTY AND WITH A TEN YEAR WARRANTY ON STAINLESS COMPONENTS.

PRECISION GAGE KITS

SMA LEGACY SERIES

MALE & FEMALE DIELECTRIC

Mfg: Velocity Microwave ~ div. ATX Labs www.velocitymicrowave.com



GENERAL SPECIFICATION

- ~SURFACE FINISH OF RAS ON WORKING SLIDABLE SURFACE; Ra16 IN REGIONS OF NON-CONTACT.
- ~PRECISION SWISS TURNED AND MILLED STAINLESS STEEL.
- ~CRITICAL TOLERANCES OF O.OOO5.
- ~CERTIFIED DIAL ACCURACY OF +/- 0.00012 TO 0.0005 DEPENDING ON PERFORMANCE GRADE.
- ~ALL STAINLESS COMPONENTS PASSIVATED PER ASTM-A967.
- ~STAINLESS 6-32 SET SCREWS [X3] WITH ASME B18.3 ROCKWELL C28 HARDNESS.
- ~DIAL FASCIA AND DIAL BACKS WITH STANDARDS DELINATION.

WARRRANTY

ALL VM MICROWAVE GAGES COME WITH A ONE YEAR WARRANTY AND WITH A TEN YEAR WARRANTY ON STAINLESS COMPONENTS.

PRECISION GAGE KITS

SMA LEGACY SERIES

MALE & FEMALE DIELECTRIC

Mfg: Velocity Microwave \sim div. ATX Labs www.velocitymicrowave.com