

PAT. PEND. 61986978, 61868548, 61986822

OVERVIEW: PRECISION GAGE KIT FOR THE DIMENSIONAL GAGING OF MALE AND FEMALE MICROWAVE COMPONENTS. THE INSTRUMENT'S DESIGN ELIMINATES THE REQUIREMENT FOR A SECOND GAGE AND/OR BUSHING ORDER TO ACCOMODATE THE OPPOSITE GENDER. ADVANTAGEOUSLY, ONE MASTER GAGE IS USED FOR ALL STANDARDS INCLUDING MIL-STD-348, MIL-C-39012 AND IEEE287, THEREBY ELIMINATING THE PROCUREMENT REQUIREMENT OF MULTIPLE MASTERS.

BENEFITS:

- ~ GUIDED BUSHING DESIGN ELIMINATES TORQUE REQUIREMENT AND ASSOCIATED TORQUE UNCERTAINTY:
- ~ HIGH PERFORMANCE ANALOG AND DIGITAL STARRETT METERS WITH 0.00005 INCH RESOLUTION;
- ~ CERTIFIED ACCURACY OF 0.00012 INCHES (DIGITAL) AND 0.0001 (ANALOG);
- ~ SINGLE FLAT SURFACE MASTER GAGE FOR THE ELIMINATION OF FEATURE SIZE UNCERTAINTY;
- ~ EXPEDITED GAGING OF BOTH 2.92mm AND 3.5mm MALE AND FEMALE CONNECTORS;
- ~ INCLUDED ISO-17025 TRACEABLE STARRETT CALIBRATION AND CERTIFICATION;
- ~ INCLUDED USB DRIVE WITH GAGE APPLICATION FOR COMPARING GAGED VALUE TO COMMON STANDARDS;
- ~ INCLUDED 25 SHARP & DENSE POINT, SMALL SIZE, EXTREMELY LOW LINTING, STATIC FREE SWABS;
- ~ INCLUDED CRM72 TOOL STEEL HEX DRIVER WITH ROCKWELL 50-61 HARDNESS & CORROSION FREE FINISH;
- ~ INCLUDED ONE MID WARRANTY TRACEABLE CALIBRATION AND CERTIFICATION;
- ~ INSTRUMENT BACKS AND FASCIA WITH STANDARDS REQUIREMENTS AND INTERFACE METRICS.
- ~ INCLUDED ONE WATER PROOF AND CRUSH PROOF NK-7 RESIN CASE WITH STAINLESS STEEL POWER CLAW LATCHING SYSTEM AND VAPOR RELEASE VALVE, 8.6LX6.8WX3.8H INCHES EXTERIOR DIMENSIONS.

GENERAL SPECIFICATION

- ~SURFACE FINISH OF Ra4 Ra16 ON WORKING SLIDABLE SURFACE; BETTER THAN Ra32 IN REGIONS OF NON-CONTACT.
- ~MASTER GAGE FINISH OF Ra 8 OR BETTER.
- ~PRECISION SWISS TURNED AND MILLED STAINLESS STEEL.
- ~CRITICAL TOLERANCES OF 0.0005.
- ~CERTIFIED DIAL ACCURACY OF +/- O.OOO1 ANALOG & DIGITAL
- ~ALL STAINLESS COMPONENTS PASSIVATED PER ASTM-A967.
- ~STAINLESS 6-32 SET SCREWS [X3] WITH ASME B18.3 ROCKWELL C28 HARDNESS.
- ~DIAL FASCIA AND DIAL BACKS WITH STANDARDS DELINATION.

WARRRANTY

ALL VM MICROWAVE GAGES COME WITH A ONE YEAR WARRANTY ON THE INDICATOR AND A 10 YEAR WARRANTY ON ALL STAINLESS COMPONENTS.

PRECISION GAGE KITS

2.92mm & 3.5mm SERIES

MALE & FEMALE

Mfg: Velocity Microwave ~ div. ATX Labs www.velocitymicrowave.com

THE ACT OF "GAGING" A MICROWAVE CONNECTOR IS SIMPLY THE ACT OF DETERMINING THE DIFFERENCE IN GRADE BETWEEN TWO POINTS INSIDE THE CONECTOR: TYPICALLY THE OUTER COAXIAL BODY'S FRONT (MATING) PLANE AND A GEOMETRIC FEATURE ON THE MALE PIN (TYPICALLY SHOULDER) OR FEMALE PIN (TYPICALLY FRONT PLANE). GAGING IS SIMPLE IN BOTH CONCEPT AND EXECUTION.

THE CONVENTIONAL METHOD FOR DETERMINING A GRADE DIFFERENCE IS TO USE A DIAL INDICATOR THAT HAS A FIXED STEM AND A MOVABLE RACK OR SPINDLE. THE SPINDLE COMMUNICATES ITS MOTION TO THE HAND ON THE INDICATOR'S DIAL FACE. THE TRADITIONAL APPROACH IN MICROWAVE GAGING IS TO ATTACH A FIXED BUSHING TO A CONVENTIONAL DIAL INDICATOR'S STEM AND A CONTACT POINT TO THE DIAL INDICATOR'S MOVABLE SPINDLE. WHEN THE BUSHING IS MADE TO REST ON THE OUTER BODY'S MATING PLANE AND THE CONTACT POINT IS MADE TO REST ON THE FEATURE OF INTEREST, LIKE A PIN'S SHOULDER, THE HAND OF THE DIAL SHOWS THE GRADE DIFFERENCE. WHILE THIS TRADITIONAL APPROACH ADDS A BUSHING AND CONTACT POINT, NO CHANGE IS MADE TO THE DIAL INDICATOR'S INDICIA OR FASCIA. IN THIS MANNER, THE "RECESSION" (OR "PROCESSION" IN THE CASE OF NON-COMPLIANCE) OF THE MALE PIN'S SHOULDER OR THE FEMALE PIN'S FRONTAL PLANE RELATIVE TO THE OUTER COAXIAL BODY'S MATING PLANE WOULD BE DETERMINED.

VM'S PATENTED APPROACH

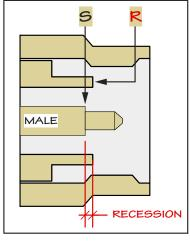
THUS, IN THE MANNER DISCRIBED ABOVE, AND IN THE SIMPLIFIED SECTIONAL IMAGES OF SUBMINIATURE CONNECTORS SHOWN TO THE RIGHT, THE DIFFERENCE R-S WOULD BE COMPARED TO A STANDARD THAT REPRESENTS THE INTERFACE SPECIFICATION THAT THE CONNECTOR IS REQUIRED TO BE IN COMPLIANCE WITH.

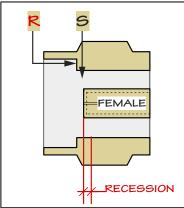
TO THIS END, FOR THE LAST HALF CENTURY THE MICROWAVE GAGING OF SUBMINIATURE CONNECTORS HAS TYPICALLY EMPLOYED A SEPARATE GAGE FOR EACH CONNECTOR GENDER - THEREBY INCREASING THE COST OF OWNERSHIP. WITHIN THIS APPROACH A DISTINCTION WAS MADE BETWEEN FREE HAND GAGING. IN WHICH THE USER PLACES THE WORKING END OF THE GAGE ON THE CONNECTOR'S INTERFACE MANUALLY, AND THREADED ENGAGEMENT, WHEREIN THE USER THREADS THE GAGE ON TO THE CONNECTOR IN THE SAME MANNER AS AN ACTUAL MALE/FEMALE CONNECTOR ENGAGEMENT.

VM'S PATENTED APPROACH TO SUBMINIATURE GAGING IS BASED ON SEVERAL DIFFERENT PRINCIPLES.

- [1] A SINGLE GAGE/INDICATOR (AS OPPOSED TO THE CUSTOMARY TWO) IS USED FOR BOTH MALE AND FEMALE GENDERS THEREBY SIMPLIFYING GAGING AND SUBSTANTIALLY REDUCING COST, BUT WITH NO LOSS IN ACCURACY OR PRECISION;
- [2] ONLY ONE MASTER GAGE IS USED (AS OPPOSED TO CONVENTIONAL DUAL MASTERS) THAT CONTAINS A PRECISION GROUND, CLOSELY TOLERANCED, FLAT STAINLESS STEEL SURFACE - THERBY VIRTUALLY ELIMINATING MASTER GAGE ERROR;
- [3] FOR MALE GAGING A SEPARATE THREADED GUIDE IS PROVIDED THAT REQUIRES NO SPECIFIC TORQUE, IS EASIER TO MATE THAN TORQUE SPECIFIC THREADED ENGAGEMENT, AND INTRODUCES NO MEASUREMENT UNCERTAINTY AS A FUNCTION OF AN UNCERTAIN TORQUE WRENCH CALIBRATION OR SETTING;

[4] THE HUMAN INTERFACE IS ENHANCED WITH ADVANCED ERGONOMICS TO PROVIDE INSTANT FEEDBACK RELATIVE TO ALL STANDARDS, AND REAL VALUE INDICIA ARE USED TO SPECIFY TRUE RECESSION AND TRUE PROCESSION -THEREBY SPEEDING GAGING AND ELIMINATING POTENTIAL CONFUSION.





GENERAL SPECIFICATION

- ~SURFACE FINISH OF Ra4 Ra16 ON WORKING SLIDABLE SURFACE; BETTER THAN Ra32 IN REGIONS OF NON-CONTACT.
- ~MASTER GAGE FINISH OF Ra 8 OR BETTER.
- ~PRECISION SWISS TURNED AND MILLED STAINLESS STEEL.
- ~CRITICAL TOLERANCES OF 0.0005.
- ~CERTIFIED DIAL ACCURACY OF +/- O.OOO1 ANALOG & DIGITAL
- ~ALL STAINLESS COMPONENTS PASSIVATED PER ASTM967.
- ~STAINLESS 6-32 SET SCREWS [X3] WITH ASME B18.3 ROCKWELL C28 HARDNESS.
- ~DIAL FASCIA AND DIAL BACKS WITH STANDARDS DELINATION.

WARRRANTY

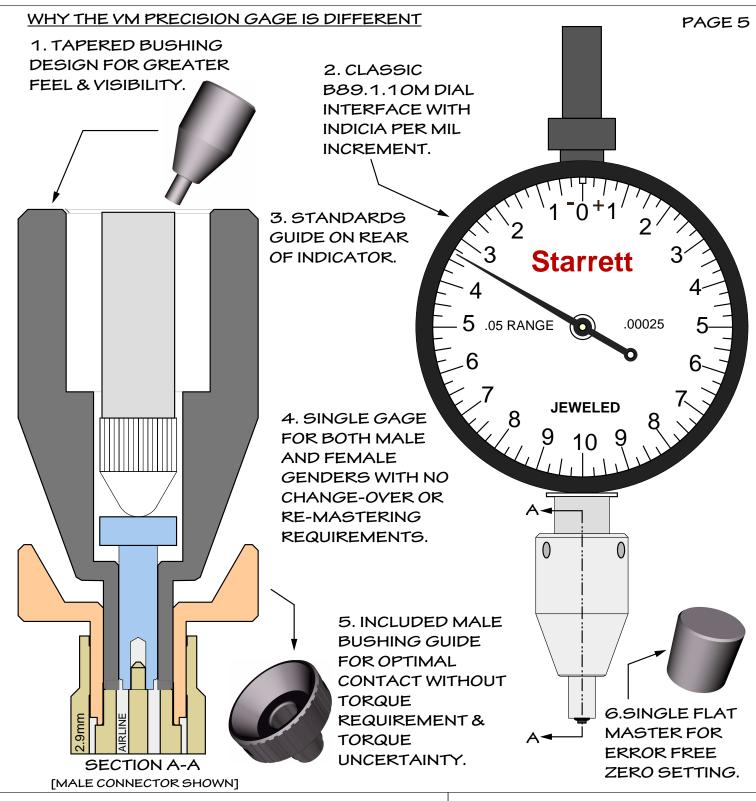
ALL VM MICROWAVE GAGES COME WITH A ONE YEAR WARRANTY ON THE INDICATOR AND A 10 YEAR WARRANTY ON ALL STAINLESS COMPONENTS.

PRECISION GAGE KITS

2.92mm & 3.5mm SERIES

MALE & FEMALE

Mfg: Velocity Microwave ~ div. ATX Labs www.velocitymicrowave.com



GENERAL SPECIFICATION

- ~SURFACE FINISH OF Ra4 Ra16 ON WORKING SLIDABLE SURFACE; BETTER THAN Ra32 IN REGIONS OF NON-CONTACT.
- ~MASTER GAGE FINISH OF Ra 8 OR BETTER.
- ~PRECISION SWISS TURNED AND MILLED STAINLESS STEEL.
- ~CRITICAL TOLERANCES OF O.OOO5.
- ~CERTIFIED DIAL ACCURACY OF +/- 0.0001 ANALOG & DIGITAL
- ~BUSHINGS AND MASTERS ELECTROPOLISHED PER ASTM B912.
- ~STAINLESS 6-32 SET SCREWS [X3] WITH ASME B18.3 ROCKWELL C28 HARDNESS.
- ~DIAL FASCIA AND DIAL BACKS WITH STANDARDS DELINATION.

WARRRANTY

ALL VM MICROWAVE GAGES COME WITH A ONE YEAR WARRANTY ON THE INDICATOR, AND A 10 YEAR WARRANTY ON ALL STAINLESS COMPONENTS.

PRECISION GAGE KITS

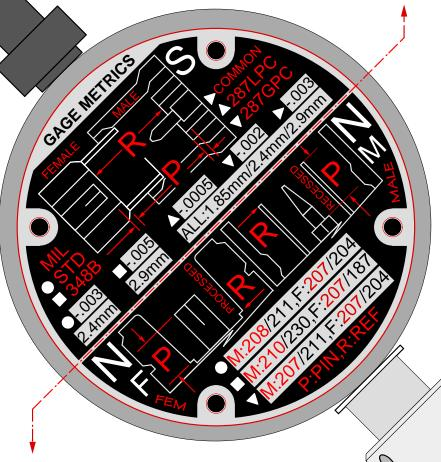
2.92mm & 3.5mm LEGACY SERIES

MALE & FEMALE

Mfg: Velocity Microwave \sim div. ATX Labs www.velocitymicrowave.com

PAGE 7

UPPER HEMISPHERE ON GAGE BACK DENOTES 1.85mm, 2.4mm, 2.92MM AND 3.5mm STANDARDS. MIL-STD-348, IEEE-287 GPC, IEEE-287 LPC AS WELL AS COMMON INDUSTRY PRACTICE ARE SPECIFIED. MIL-C-39012 CROSSES TO 348A/B.



INTERFACE GEOMETRY FOR 1.85mm, 2.4mm, 2.92mm, 3.5mm AND TYPE N IS PROVIDED FOR BOTH GENDERS WITH REFERENCE PLANE CRITERIA **CLEARLY MARKED**

LOWER HEMISPHERE ON GAGE BACK DENOTES TYPE N STANDARDS FOR BOTH MALE AND FEMALE GENDERS. A SIMPLE LEGEND IS USED TO DISTINGUISH STANDARDS CRITERIA.

TYPE N & 1.85mm/2.4mm/2.92mm 3.5mm GAGE BACK

GENERAL SPECIFICATION

- ~SURFACE FINISH OF Ra4 Ra16 ON WORKING SLIDABLE SURFACE; BETTER THAN Ra32 IN REGIONS OF NON-CONTACT.
- ~MASTER GAGE FINISH OF Ra 8 OR BETTER.
- ~PRECISION SWISS TURNED AND MILLED STAINLESS STEEL.
- ~CRITICAL TOLERANCES OF O.OOO5.
- ~CERTIFIED DIAL ACCURACY OF +/- O.OOO1 ANALOG & DIGITAL
- ~BUSHINGS AND MASTERS ELECTROPOLISHED PER ASTM B912.
- ~STAINLESS 6-32 SET SCREWS [X3] WITH ASME B18.3 ROCKWELL C28 HARDNESS.
- ~DIAL FASCIA AND DIAL BACKS WITH STANDARDS DELINATION.

WARRRANTY

ALL VM MICROWAVE GAGES COME WITH A ONE YEAR WARRANTY ON THE INDICATOR AND A 10 YEAR WARRANTY ON ALL STAINLESS COMPONENTS.

PRECISION GAGE KITS

2.92mm & 3.5mm LEGACY SERIES

MALE & FEMALE

Mfg: Velocity Microwave ~ div. ATX Labs www.velocitymicrowave.com